



# **TATA CONSULTANCY SERVICES**



Experience certainty. IT Services

IT Services
Business Solutions
Outsourcing

# YSR PENSION KANUKA ONLINE APPLICATION

Uploading of Reply on Multiple Pensioners
User Manual V.1.0





## **About YSR Pension Kanuka**

The Government of Andhra Pradesh is committed to the Welfare and Development of all segments of the society. Government have announced "Navarathnalu" comprising of various welfare and developmental programmes to achieve this objective. As part of the Navarathnalu, enhancement of pension amount and reduction in the age criteria for old age pension is a major welfare measure to ameliorate the hardships of the poor and vulnerable sections of the society particularly the old and infirm, widows, and persons with disability to secure a dignified life. In pursuit of this overarching goal, in-spite of the challenging financial conditions, orders were issued vide G.O.Ms.No.103 Dated: 30.05.2019 enhancing the Social Security Pensions amount for old Age Persons, widow, Toddy Tappers, weavers, Single women, Fishermen, ART (PLHIV) Persons, Traditional Cobblers to Rs.2250/- per month, Disabled persons, Transgender and Dappu Artists to Rs.3,000/- per month, and also for people affected with Chronic Kidney Disease who are undergoing Dialysis both Government and network hospitals to Rs.10,000/- per month. The enhanced scale of pension came into effect from June, 2019 payable from 1st July, 2019 onwards.

## **Home Page:**

Open the YSR PENSION KANUKA home page by clicking on the below URL/link.

URL: - https://abdg.aptonline.in/SSP/







# Village SecretariatLogin:

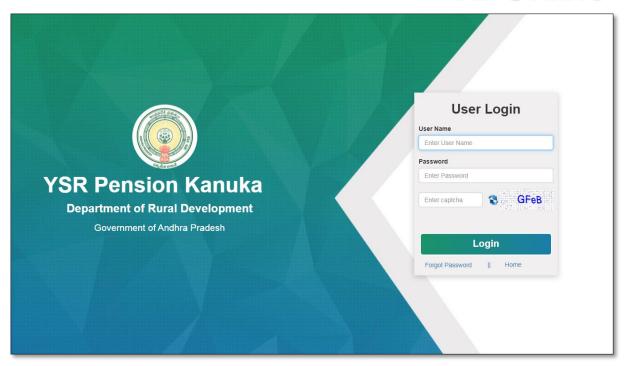
➤ Go to Home page and Click on 'Login' link to open the login page as shown below.



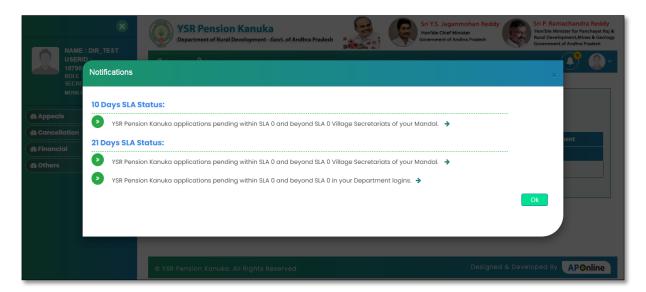
➤ Click on the 'Login' button to open the login page as shown in above figure and then enter the valid User (VILLAGE SECRETARIAT) credentials and the Captcha code then click on login button as shown below.







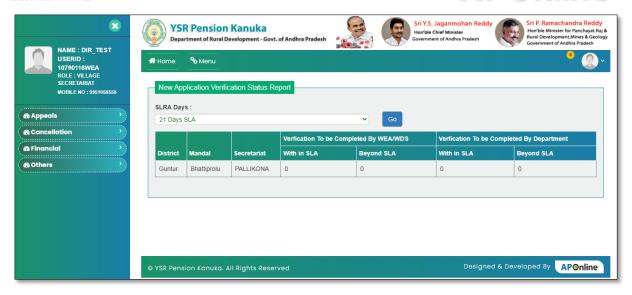
After entering the valid credentials and Captcha code, click on the login button and the below User (VILLAGE SECRETARIAT) Home page is displayed.



Close the notifications window by clicking either 'OK' button or 'X' button, to view the User Home page as shown below.







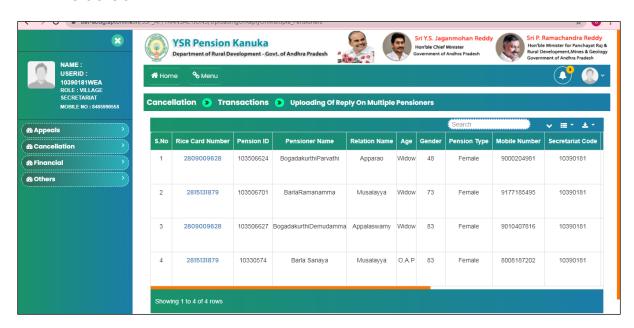
### **Transaction Menu:**

#### **Pensioner Cancellation:**

In this screen, User has the provision to upload the Supporting documents for Acknowledgement document.

User needs to login and open the Uploading of Reply on Multiple Pensioners screen as shown below by following the navigation as mentioned here.

User Dashboard → Cancellation → Transactions → Uploading of Reply on Multiple Pensioners.

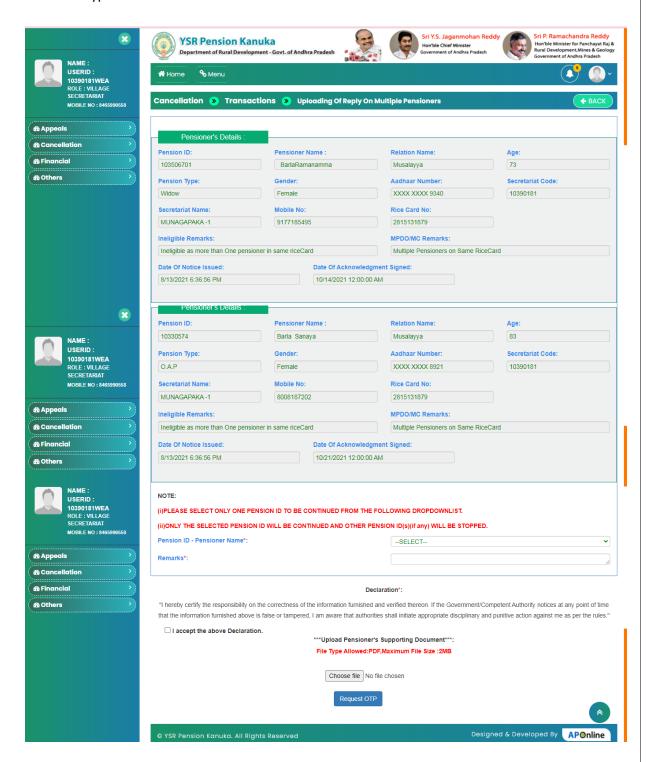


Now, User needs to click on the respective 'Rice card Number' of the beneficiary/applicant from the list and the below screen is displayed.





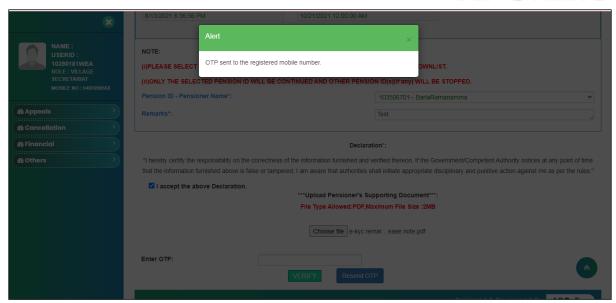
- ➤ User need to Select the Pensioner id- Pensioner Name, enter the Remarks ,Accept the declaration and Pensioner Support Document to be uploaded as shown in below screen.
- Note: File Type to be PDF and Maximum File size should be 2MB.



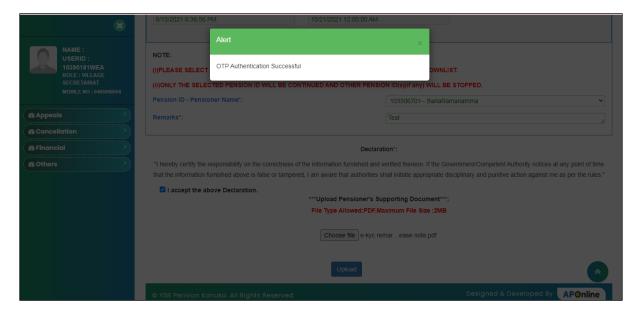
After Entering the Required fields and clicking the Request OTP button, OTP is send to the Registered mobile number as shown in below screen.







After entering the Received OTP, "OTP Authentication Successful" message is displayed as shown in the below screen.



After clicking the upload button, a success message is displayed as "Pensioner Support Document details Successfully Upload by WEA" as shown in below screen.





